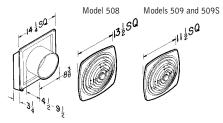
Specialty Fans and Fan/Lights—Utility Fans

Through-Wall fans

- Housing adjusts to fit walls from 4-1/2" – 9-1/2" thick
- Specially designed polymeric fan blade
- Built-in damper minimizes backdrafts for energy efficiency
- Paintable polymeric grilles
- Accessorize with wall switch or variable speed wall control





Model 508

• 10" Through-Wall

Models 509 and 509S

- 8" Through-Wall
- Model 509S features an integral 0N/0FF rotary switch – no wall switch to wire



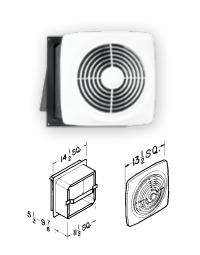
 Use 57W or 57V variable speed control separately





Model 512M

- 6" Through-Wall
- Louvered exterior wall cap with built-in bird screen
- 6" diameter flexible aluminum duct included



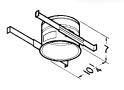
Model 12C Motordor®

- 10" Through-Wall
- Separate motor opens and closes the vent door automatically

Vertical Discharge

- Installs easily between ceiling joists
- Built-in backdraft damper
- · Galvanized steel housing
- Strong steel mounting brackets with keyhole slots for fast installation







Model 504 (shown)

- 10" Vertical Discharge
- Fits 10" round duct use Model 472 transition/damper (available separately) for 8" round duct (performance will be reduced)

Model 505

- 8" Vertical Discharge
- 8-1/4" diameter housing



- 6" Vertical Discharge
- Paintable, spin-on, white polymeric grille

Through-Wall	CFM	Sones	Diameter	Sizing Specifications
12C Motordor®	360	8.0	10"	Fits 5-1/2" – 9-7/8" thick walls
508	270	6.0	10"	Fits 4-1/2" – 9-1/2" thick walls
509/509\$	180	6.5	8"	Fits 4-1/2" - 9-1/2" thick walls 509S Integral ON/OFF Rotary Switch
512	90	3.5	6"	Fits up to 5-1/8" thick walls
512M	70	3.5	6"	Fits 5-1/4" – 10" thick walls
Vertical Discharge				
504	350	6.5	10"	Fits 10" round duct
505	180	6.5	8"	Fits 8" round duct
673	60	4.5	6"	Fits 6" round duct