

# **WMC**: LED WALLPACK CUBE

#### DESCRIPTION

- Economical and energy efficient LED solution for general purpose wall mount lighting
- Integrated dusk-to-dawn button type photocontrol

### **LISTINGS**

- UL Listed for wet locations
- IP65 Rated
- DesignLights Consortium® Qualified meets DLC requirements for efficacy and lumen maintenance

### **LED CHARACTERISTICS**

- Rated lifetime L70: 50,000 hours
- 4000K/5000K CCT
- CRI: 80+

## **ELECTRICAL**

- Input voltage: 120-277V
- Power Factor: >.90
- THD: <20%

## CONSTRUCTION

- Durable die cast aluminum housing with polycarbonate impactresistant lens
- Fully sealed and gasketed, wet location rated
- Enclosure and hardware are corrosion resistant
- -40°F to 104°F (-40°C to 40°C) operating temperature

#### WARRANTY

• 5 year limited warranty; see eiko.com for warranty details

project name	type		
catalog number			
comments	voltage		
approved by	date		



#### **APPLICATIONS**

- Residential Exteriors
- Entrances
- Storage Facilities
- Convenience Stores
- Recreational Areas
- Housing Complexes
- Security









EXAMPLE: WMC-2C-50K-U



## ORDERING INFORMATION

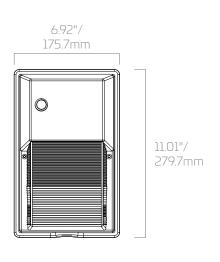
Model Package Voltage CCT 2C - 20W; 1,900 lm **40K** - 4000K **U** - 120-277V WMC: LED Wallpack Cube **3C** - 30W; 2,800 lm **50K** - 5000K

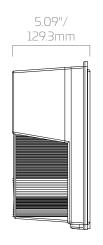
800.852.2217 | eiko.com

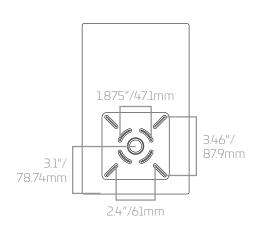
# **PERFORMANCE SUMMARY**

Order Code	Item #	Watts	Lumens	ССТ	CRI	Volts	DLC
09810	WMC-2C-40K-U	20W	1,900	4000K	80+	120-277V	✓
09580	WMC-2C-50K-U	20W	1,900	5000K	80+	120-277V	✓
09811	WMC-3C-40K-U	30W	2,850	4000K	80+	120-277V	✓
09581	WMC-3C-50K-U	30W	2,800	5000K	80+	120-277V	✓

## **DIMENSIONS**







## **ACCESSORIES**

Order Code	Item#	Description
09966	PC1-4036-U	Photocell, Flush Mount, 120-277V (for replacement of integrated photocell)